

# GDAP Changes in ICP

**Update may 2023** 

**By Aldo Barrios** 

### 1. Customer creation

Once a new tenant has been provisioned in the end client's account, you will find the GDAP URL in the GDAP Invitation field, which will also contain relevant information about the status of GDAP.

### Before the GDAP link is approved



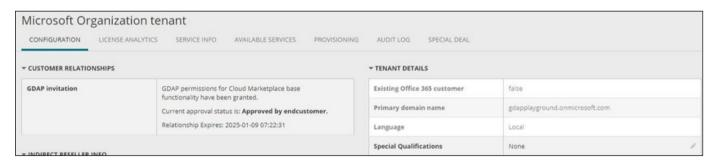
The message that will be displayed is as follows:

"To grant GDAP permissions for Cloud Marketplace base functionality approve this link with the tenant Admin user. We suggest to copy the approval link into an incognito window before making the acceptance.

Current approval status is: Pending approval by Endcustomer."

### After the GDAP link is approved

Once the client has approved the GDAP URL, the status in ICP will change. It may take around 15 minutes from the time the client approves the GDAP invitation until the status is updated in ICP.



The message that will be displayed is as follows:

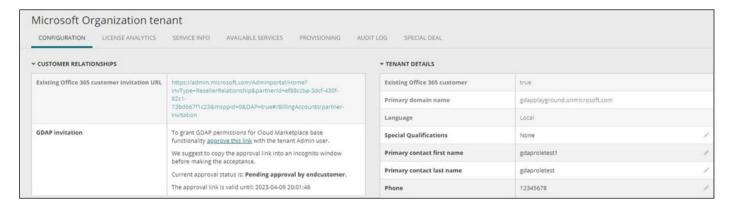
"GDAP permissions for Cloud Marketplace base functionality have

been granted. Current approval status is: Approved by endcustomer.

Relationship Expires: 2025-01-09 07:22:31"

# 2. Existing CSP client transitioning from another CSP provider.

When the migration to GDAP is complete, existing clients will need to accept the business relationship with the CSP provider. Additionally, clients can accept the GDAP invitation to grant permissions to the CSP provider. The user interface experience will be as follows:



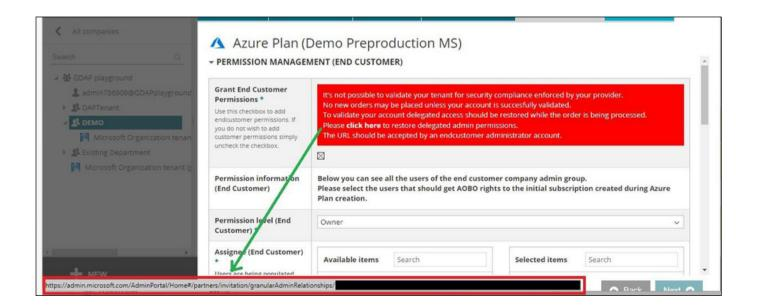
The relationship link displayed in the "Existing Office 365 customer invitation URL" field will only grant the business relationship and, therefore, the ability to transact with the CSP provider.

The link in the "GDAP invitation" field will only grant administrator permissions.

## 3. Changes in the Azure Plan creation

During the creation of the Azure plan, one of the steps performed by the CSP provider is related to granting permissions to the newly created Azure plan subscriptions.

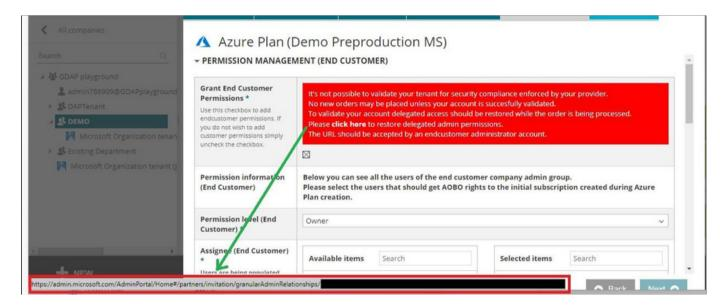
To grant these permissions, the CSP provider needs to have access to the users in the client's tenant. In case the client has removed permissions to list users, the following message will be displayed to ensure that the necessary access is granted to the CSP provider. The message will include the GDAP URL as part of it.



# 4. Changes for creating new Azure subscriptions within Azure Plan.

During the creation of an additional Azure subscription, one of the steps performed by the CSP provider is related to granting permissions to the newly created Azure subscription within the Azure Plan.

To grant these permissions, the CSP provider needs to be able to list the client's users. In case the client has removed permissions to list users, the following message will be displayed to ensure that the necessary access is granted to the CSP provider. Part of the message will include the GDAP URL.



# 1.5. Changes in the License Analytics tab

If the client is trying to view License Analytics within the tenant product and does not have permissions to load the report, they will receive a message like the following:

